What are we learning?

Key Themes

- Sweets Galore
- The history of chocolate from the Maya Tribes to The Aztecs
- Bristol inventor JS Fry
- Guy Fawkes and the Gunpowder Plot
- Remembrance Day

English

Reading - Key skills reviewed and/or taught this term:

- identify the sequence of events in fiction and how these are related e.g. understanding beginning, middle and end.
- understand the structure of the non-fiction texts used e.g. use of headings, bullet points, and how these help to organise the information
- discuss their understanding of stories, poems and nonfiction at a level beyond their independent reading level
- recognise the key characteristics of stories e.g characters, plot, setting, key themes
- make simple inferences
- draw on what they know already to understand a text
- predict what may happen based on what they have read so far.


Writing – Key skills reviewed and/or taught this term:

- writing for different purposes with a focus on first person narrative and instruction non-fiction writing.
- writing down ideas and/or key words, including new vocabulary
- encapsulating what they want to say, sentence by sentence
- make simple additions, revisions and corrections to their own writing
- proof-reading to check for errors in spelling, grammar and punctuation
- read aloud what they have written
- using both familiar and new punctuation correctly including full stops, capital letters, exclamation marks, question marks

Year 2 Term 2 2022-2023

Key Texts:

Charlie and the Chocolate Factory by Roald Dahl



Coming Home – Michael Morpurgo



Key Experiences

- WOW day linked to our new topic
- Christmas Carols in the church
- Show and Tell to share topic-based homework
- Forest School
- Making Maya Hot Chocolate
- Make Remembrance Day Poppies to display and share with Bloomfield Care Home
- Exploring new Golden Time Clubs

Maths

Counting: Count on and back in 2s, 5s and 10s.

Begin to recognise odd and even numbers

Addition and subtraction related facts bonds for all numbers to 20.

Measures Money: Recognise coins and notes. Find different ways to make an amount. Apply addition and subtraction skills in a money context including giving change.

Multiplication and Division: Use 2x 5x 10 x facts for multiplication. Record multiplication sentences using the correct symbols. Using doubling and halving.

Geometry - Shape: Identify and describe 2D and 3D shapes using mathematical language.

Key vocabulary reviewed/taught this term:

number, numeral, digit, two-digit number

count forwards and backwards

place value, partition, ones, tens, odd, even

whole, part, cherry model, represent

equals (=), same, unequal, not the same

compare, bigger than, smaller than

add, addition, plus, more

Subtract, subtraction, take away, minus, difference

number sentence, equation, altogether, total, sum

Key writing outcomes for this term:

Fiction – Writing recounts (diary entries) linked to the two key texts **Non-fiction** – Writing instructions – how to make a chocolate bar using time connectives

Poetry – Learn by heart a section of Michael Rosen's Chocolate Cake to perform.

Key vocabulary reviewed/taught this term:

- Phonics/Spelling: phoneme, grapheme, letter, sound, digraph, trigraph, split digraph, suffix, prefix, singular, plural
- Reading Comprehension and text: Discuss the meaning of new words by linking to the vocabulary they know e.g. unkind = means not kind
- Writing: full stop, capital letter, punctuation, sentence, narrative, story, fiction, non-fiction, beginning, middle, end, character, setting, illustrations, author, illustrator,
- Handwriting: upper case, lower case, ascenders, descenders

Phonics

- Exploring alternative spellings for different graphemes for example j as dge (fudge)
- Spell Phase 2, 3, 4 and 5 common exception words accurately
- Keep exploring year 2 common exception words
- Learn the final sound 'l' as different spellings for example
 'al' and 'le'

PSHE

- Understanding stereotypes and the impact of this.
- Understanding and recognising what bullying is, how to spot it and what we can do to help.

RE

- Retell the Christian Christmas story.
- Understand the reasons for lesus' birth.

related fact, number bond, double, half

multiply, multiplication, times, groups

History

- Retell the Gunpowder Plot, using historical sources to inform our knowledge – becoming history detectives to explore the reliability of different sources!
- Recall key events in the history of chocolate.
- Describe the importance of JS Fry in the history of chocolate in Bristol and the United Kingdom.
- Explore how the world wars impacted what people ate.
- The importance of Remembrance Day

Science

Everyday Materials

- Identify and compare the suitability of a variety of materials and think about their particular uses.
- Find out how the shapes of solid objects made from some materials can be changed by stretching, twisting, bending and squishing.

Computing Focus creating media Exploring digital photography

- Exploring what makes a good photograph taken digitally
- Beginning to recognise the factors needed for a successful photograph e.g. light, distance

 Work scientifically by conducting test and collecting data.

P.E Focus Netball/Basketball skills

We are learning to:

- Move towards the path of a ball to return it
- Use throwing and catching skills to earn points
- Play games using boundaries
- Push off from feet to change direction
- Send, receive and stop a ball
- Begin to work as part of a team

Music

We are using the 'Charanga' music scheme

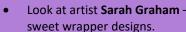
The Unit for this term is called: 'Ho Ho Ho'

The Musical foci for unit this are *duration* and *pitch*This includes:

- Understanding the *pulse/beat*
- Exploring *duration* through patterns of long/short sounds
- Pitch understanding that this means high and low sounds on pitched percussion

Main vocabulary plus pulse, rhythm, rap, melody, singers, perform, keyboard, bass, guitar, percussion, trumpets, saxophones, improvise, dynamics, tempo

Art and Design Technology Focus: Line and shape/Colour



- Draw different sweet wrappers, use watercolours
- Draw different sweets (line and shape)
- Begin to explore how art evokes feelings

How you can help at home?

We greatly encourage and appreciate your involvement in your child's learning and you are always welcome to ask questions or seek advice on how you can support your child's learning at home. Here are a few ideas.

Communication and language

- Share and talk about stories and information in books.
- Be aware of too much background noise e.g. tv, radio etc.
- Encourage your child to speak in full sentences and pronounce words clearly, focusing on the 'th' sounds.
- Help expand your child's vocabulary by questioning new word meanings.
- Encourage retelling of events and stories following a clear sequence.

Please speak to us if you have any concerns about your child's language development.

Personal Social & Emotional Development

- Encourage their attempts at independence and don't worry when they don't
 always get things right e.g. dressing themselves, doing up fastenings, tidying up.
 Dressing themselves and looking after their own clothes is particularly important
 now we are starting P.E.
- Value and praise the effort that a child is putting in to a challenge even if they don't succeed
- Play simple turn taking games.
- Encourage good oral hygiene including tooth brushing and limiting sugary food and drinks.
- Encourage a healthy, balanced diet and support them to try new foods and make healthy eating choices
- Facilitate regular exercise and movement opportunities
- Encourage a good bed time routine and support them to understand why sleep and rest is good for our bodies
- Talk to your child about their trusted grown-ups and what to do if a stranger

Mathematics


- Challenge your child by counting in 2's, 5's and 10's. You could even start thinking about counting in 3's!
- Use the White Rose App to practice daily challenges.
- Practicing number formation to make sure tens and ones are formed correctly.
- Play counting-based games such as dominoes, ludo, snakes and ladders or number snap.
- Involve your child in everyday activities such as shopping and cooking to help them understand mathematical concepts such as weight, capacity, sharing and measuring.
- The website 'topmarks' has some good maths games for this age group including:
 https://www.topmarks.co.uk/learning-to-count/place-value-basketball
 https://www.topmarks.co.uk/maths-games/daily10
 https://www.topmarks.co.uk/maths-games/hit-the-button

Outdoor Learning

- Take on the Wildlife Trust's 30 Days Wild Challenge! Find details about how to download the 30 challenge cards here: Your pack individuals | The Wildlife Trusts
- Go exploring in our fabulous local area. Have you been for a walk along the Harbourside in Bristol? Or maybe you might spot the old Fry's Chocolate Factory building in Keynsham.
- Put some of your new Forest School skills into practice when you are on a woodland walk. Can you make a log dog or make a bug hotel?







approaches

 Share stories and books daily with your child. Talk to them about what they have heard and what they have read. Question them about what they have read including what, why and how questions.

English

- Encourage your child to log in to https://www.oxfordowl.co.uk/ to re-read the books we have read in class.
- Listen to your child read their decodable phonics books at least three times a week. Encourage them to practise until fluent and reading with expression.
- Use 'pure sounds' when supporting your child to sound out words. https://www.youtube.com/watch?v=UCl2mu7URBc
- Encourage reading in the environment and in everyday activities such as food shopping.

Topic based homework ideas!

- Design a sweet wrapper
- Make your own sweets and write the recipe
- Make a poster for a brand of sweets (or your own if you prefer)
- Draw your own sweets factory
- Make up a rhyme or poem about your sweets
- Research how your favourite sweets are made or where they come from
- Do a survey about favourite sweets of people you know and draw a simple chart to show this
- Create a sweet shop price list and decide how much you could buy for 10p? 20p? £1.00? etc.
- Imagine you are Willy Wonka which new tasty treat will you create?





